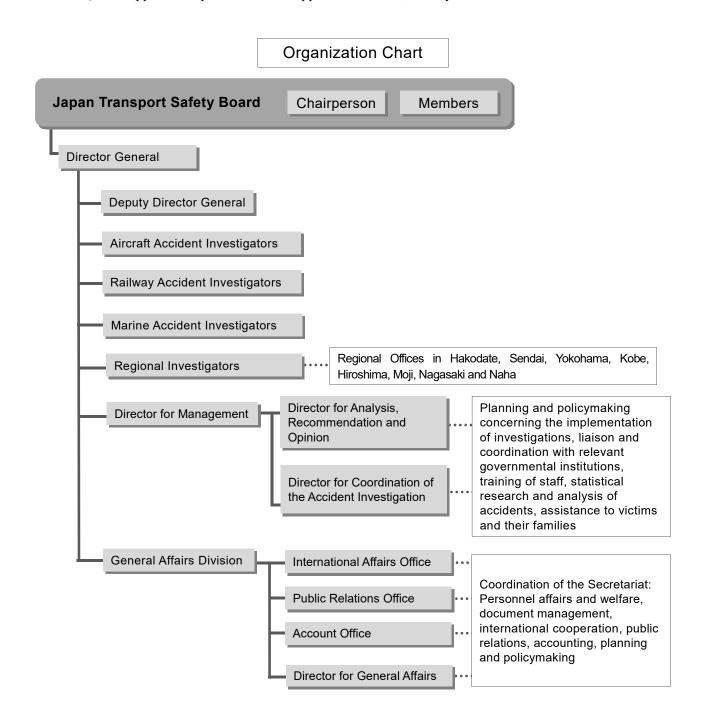
Appendices

Appendices Contents

1 Outline of the organization1
2 Deliberation items of Board and each Committee2
3 Board Members
4 Number of occurrences by aircraft category (aircraft accidents)5
5 Number of fatalities in accidents (aircraft accidents)7
6 Number of occurrences by aircraft category (aircraft serious incidents)9
7 Number of occurrences by type (railway accidents) 11
8 Number of fatalities in accidents (railway accidents)12
9 Number of occurrences by type (railway serious incidents)13
10 Number of occurrences by area (marine accidents and incidents)14
11 Number of occurrences by type (marine accidents and incidents)15
12 Number of vessels involved in accidents and incidents by type of vessel (marine accidents
and incidents)16
13 Number of vessels involved in accidents and incidents by gross tonnage (marine accidents
and incidents)17
14 Number of vessels involved in accidents and incidents in 2020 by type of accident/incident
and type of vessel (marine accidents and incidents)18
15 Number of fatalities in accidents (marine accidents)19
16 Numbers of issued recommendations, opinions and safety recommendations21

1 Outline of the organization

The Japan Transport Safety Board consists of the Chairperson, 12 members, and 180 secretariat staff (as of the end of March FY2020). The staff in the secretariat consist of investigators who conduct investigations of aircraft, railway and marine accidents; the General Affairs Division that performs coordination-related jobs for the secretariat; and the Director for Management who is dedicated to the support and statistical analysis of accident investigations, and international cooperation. In addition, special support staff and local investigators are stationed at eight regional offices around the country (Hakodate, Sendai, Yokohama, Kobe, Hiroshima, Moji, Nagasaki and Naha). These local investigators investigate marine accidents (excluding serious ones) and support staff provide initial support for aircraft, railway and marine accidents.



2 Deliberation items of Board and each Committee

When investigations of accidents have progressed and the facts, as well as the causes and factors of accidents, have become clear to a certain extent, accident investigators put these results together and prepare a draft investigation report. This draft is then deliberated in the Board or Committees. As indicated in the table below, matters related to extremely serious accidents are deliberated in the Board, and matters related to particularly serious accidents are deliberated in the General Committee, and so nearly all draft investigation reports are deliberated in committees set up for each transport mode (Aircraft, Railway, Marine and Marine Special Committees).

The Board is composed of eight full-time members, including the Chairperson, and five part-time members, with its assemblies convened by the Chairperson. The Committees are composed of members with expertise related to each Committee, and their meetings are convened by their own Committee Directors. Any matters shall be decided by a majority of the members present for both the Board and Committees, and for both of these, a meeting cannot be convened and a decision cannot be made unless more than half of the members are present.

The Board (Committee) meeting is also attended by the Director General, Deputy Director General, Director for Management, Investigators concerned from the Secretariat.

Board and Committees	Matters to be deliberated
Board	• Matters that the Board considers as extremely serious accidents based on the scale of damage and other matters including social impact
General Committee	 Matters related to particularly serious accidents (i) An accident involving ten or more persons killed or missing (ii) An accident involving twenty or more persons killed, missing or seriously injured (With regard to aircraft accidents and marine accidents, (i) and (ii) are limited to passenger transport services.) Any other matters deemed to be necessary by the Board
Aircraft Committee	• Matters related to aircraft accidents and aircraft serious incidents (excluding the accidents to be handled by the General Committee)
Railway Committee	• Matters related to railway accidents and railway serious incidents (excluding the accidents to be handled by the General Committee)
Marine Committee	 Matters related to marine accidents and marine incidents as may be deemed serious by the Board (excluding the accidents to be handled by the General Committee and the Marine Special Committee)
Marine Special Committee	• Matters related to marine accidents and marine incidents (excluding the accidents to be handled by the General Committee and the Marine Committee)

Deliberation items of Board and each Committee

3 Board Members

TAKEDA Nobuo, Chairperson (Full-time), Director of Aircraft Committee

TAKEDA Nobuo was appointed as Chairperson of the Japan Transport Safety Board on April 1, 2019; belongs to the Aircraft Committee, the Railway Committee and the Marine Committee with special expertise in aerospace engineering, strength of materials and composite materials engineering.

Career summary: PhD, University of Florida and Graduate School of Engineering, the University of Tokyo (doctor of engineering)

Emeritus Professor, Former Vice President, the University of Tokyo

Former Technical Advisor in Structures and Advanced Composite Research Unit, Aeronautical Technology Directorate of the Japan Aerospace Exploration Agency (JAXA)

KAKISHIMA Yoshiko, Member (Full-time)

KAKISHIMA Yoshiko was appointed as a member on April 1, 2019; belongs to the Aircraft Committee, the Railway Committee and the Marine Committee, with special expertise in Anglo-American law and others.

Career summary: Graduated from the Department of Law, the University of Tokyo

LL.M., Harvard Law School

Emeritus Professor, the University of Tokyo

MIYASHITA Toru, Member (Full-time), Vice-Chairperson, Deputy Director of Aircraft Committee

MIYASHITA Toru was appointed as a member on February 27, 2016; belongs to the Aircraft Committee, with special expertise in operation and maintenance of aircraft.

Career summary: Graduated from the Department of Aeronautics, Faculty of Engineering, the University of Tokyo

Former Executive Director of the Association of Air Transport Engineering & Research

MARUI Yuichi, Member (Full-time)

MARUI Yuichi was appointed as a member on December 6, 2016; belongs to the Aircraft Committee, with special expertise in maneuvering of aircraft.

Career summary: Graduated from Civil Aviation College

Former D. Senior Vice President, Corporate Safety and Security, All Nippon Airways Co., Ltd.

OKUMURA Fuminao, Member (Full-time), Director of Railway Committee

OKUMURA Fuminao was appointed as a member on December 6, 2016; belongs to the Railway Committee, with special expertise in railway engineering and geotechnical engineering.

Career summary: Doctor of Engineering, graduated from the Department of Civil Engineering, Faculty of Engineering, Tokyo Institute of Technology

Former Executive Director of the Railway Technical Research Institute

ISHIDA Hiroaki, Member (Full-time), Deputy Director of Railway Committee

ISHIDA Hiroaki was appointed as a member on December 26, 2016; belongs to the Railway Committee, with special expertise in dynamics of machinery, vehicle dynamics and railway vehicle engineering.

Career summary: Doctor of Engineering, graduated from the Department of Industrial Mechanical Engineering, Faculty of Engineering, the University of Tokyo

Former Professor in the Program in Mechanical Engineering, Department of Interdisciplinary Science and Engineering, School of Science and Engineering, Meisei University

A

SATO Yuji, Member (Full-time), Director of Marine Committee

SATO Yuji was appointed as a member on October 1, 2017; belongs to the Marine Committee and the Marine Special Committee, with special expertise in ship operation and maritime traffic safety. Career summary: Graduated from Japan Coast Guard Academy

Former Commandant of Japan Coast Guard

Former President of Japan Coast Guard Foundation

TAMURA Kenkichi, Member (Full-time), Deputy Director of Marine Committee

TAMURA Kenkichi was appointed as a member on October 1, 2017; belongs to the Marine Committee and the Marine Special Committee, with special expertise in naval architect.

Career summary: Doctor of Engineering, Graduate School of Engineering, the University of Tokyo

Former Senior Director for Research of National Maritime Research Institute, National Institute of Maritime, Port and Aviation Technology

NAKANISHI Miwa, Member (Part-time)

NAKANISHI Miwa was appointed as a member on February 27, 2016; belongs to the Aircraft Committee, with special expertise in ergonomics (human factors).

Career summary: Doctor of Engineering, School of Science for Open and Environmental Systems, Graduate School of Science and Technology, Keio University

Associate Professor in the Department of Administration Engineering, Faculty of Science and Technology, Keio University (current post)

TSUDA Hiroka, Member (Part-time)

TSUDA Hiroka was appointed as a member on October 1, 2020; belongs to the Aircraft Committee, with special expertise in flight dynamics and control of aircraft, flight simulation and flight test.

Career summary: Senior R&D Fellow, Flight Technology Research Unit, Aeronautical Technology Directorate, Japan Aerospace Exploration Agency (current post)

SUZUKI Mio, Member (Part-time)

SUZUKI Mio was appointed as a member on December 6, 2019; belongs to the Railway Committee, with special expertise in traffic engineering and human factors.

Career summary: Doctor of Engineering, Department of Built Environment, Interdisciplinary Graduate School of Science and Engineering, Tokyo Institute of Technology

Associate Professor in the Department of Civil Engineering, Tokai University (current post)

NIITSUMA Mihoko, Member (Part-time)

NIITSUMA Miho was appointed as a member on December 6, 2019; belongs to the Railway Committee, with special expertise in electrical engineering.

Career summary: Doctor of Engineering, Department of Electrical Engineering and Information Systems, Graduate School of Engineering, The University of Tokyo

Associate Professor in the Department of Precision Mechanics, Faculty of Science and Engineering, Chuo University (current post)

OKAMOTO Makiko, Member (Part-time)

OKAMOTO Makiko was appointed as a member on October 1, 2017; belongs to the Marine Committee and the Marine Special Committee, with special expertise in safety ergonomics.

Career Summary: Doctor of Human Sciences, Graduate School of Human Sciences, Waseda University Lawyer

The chairperson and members of the Board shall be appointed by the Minister of Land, Infrastructure, Transport and Tourism with the consent of both houses of Representatives and Councilors.

4 Number of occurrences by aircraft category (aircraft accidents)

(Cases)

								(Cases)
Çategory		Aircraft		Rotor	r craft			
Year of occurrence	Large aeroplane	Small aeroplane	Ultralight plane	Helicopter	Gyroplane	Glider	Airship	Total
1974	8	15	0	17	1	8	0	49
1975	3	16	0	16	0	8	0	43
1976	9	26	0	14	0	7	0	56
1977	5	12	0	16	1	5	0	39
1978	4	10	0	18	1	6	0	39
1979	8	14	0	20	1	6	1	50
1980	5	11	0	22	0	3	0	41
1981	3	10	1	18	0	8	0	40
1982	3	16	0	9	1	7	0	36
1983	4	13	10	12	0	7	0	46
1984	4	5	6	13	1	3	0	32
1985	5	11	6	15	0	4	0	41
1986	4	12	14	15	3	4	0	52
1987	8	17	8	8	1	3	0	45
1988	5	6	7	12	2	3	1	36
1989	2	6	11	9	1	12	0	41
1990	3	11	9	16	2	7	0	48
1991	2	10	6	19	0	7	0	44
1992	3	5	5	7	0	4	0	24
1993	4	5	3	17	1	2	0	32
1994	3	4	8	13	0	2	0	30
1995	4	7	10	6	0	1	0	28
1996	8	11	5	8	0	4	0	36
1997	3	11	3	8	2	3	0	30
1998	4	14	5	6	1	6	0	36
1999	1	9	5	7	1	5	0	28
2000	1	5	5	11	1	5	0	28
2001	2	5	2	8	0	4	0	21
2002	4	4	5	15	0	7	0	35
2003	2	10	3	1	0	2	0	18
2004	4	11	2	6	1	3	0	27
2005	1	8	0	7	0	7	0	23

(C	lases	١
	14363	/

								(Cases)
Catagori		Aircraft	1	Rotor	r craft			
Category Year of occurrence	Large aeroplane	Small aeroplane	Ultralight plane	Helicopter	Gyroplane	Glider	Airship	Total
2006	3	3	4	2	1	5	0	18
2007	5	3	4	7	0	4	0	23
2008	3	6	2	3	0	3	0	17
2009	6	2	1	7	0	3	0	19
2010	0	4	2	4	0	2	0	12
2011	1	8	1	3	0	1	0	14
2012	8	3	2	4	0	1	0	18
2013	1	4	1	3	0	2	0	11
2014	4	5	2	1	0	5	0	17
2015	3	9	3	3	1	8	0	27
2016	3	4	1	2	0	4	0	14
2017	2	8	3	5	1	2	0	21
2018	3	3	4	3	0	1	0	14
2019	4	1	2	2	0	3	0	12
2020	4	1	5	3	0	0	0	13
Total	179	394	176	441	25	207	2	1,424

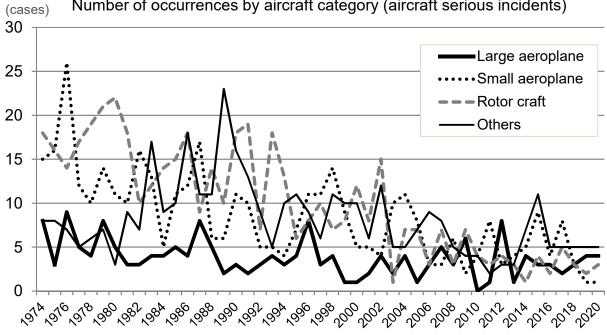
(Note) 1. The figures include the cases handled by the Aircraft and Railway Accidents Investigation Commission in 2008

2. Large aeroplanes are aircraft with a maximum take-off weight of more than 5,700kg.

3. Small aeroplanes are aircraft with a maximum take-off weight of 5,700kg or less, excluding Ultralight planes.

4. Ultralight planes include self-made, ultralight plane-shaped aircraft.

5. Gyroplanes include self-made, gyroplane-shaped aircraft.



Number of occurrences by aircraft category (aircraft serious incidents)

5 Number of fatalities in accidents (aircraft accidents)

					1				(Persons)
	Category	egory Aircraft Rotor craft							
Year of occurrence	, ,	Large aeroplane	Small aeroplane	Ultralight plane	Helicopter	Gyroplane	Glider	То	tal
	Crew	0	1	1	2	0	1	5	
2008	Passengers and others	0	0	0	0	0	0	0	5
	Crew	2	0	2	5	0	0	9	
2009	Passengers and others	0	0	0	0	0	0	0	9
	Crew	0	2	1	14	0	0	17	
2010	Passengers and others	0	0	0	0	0	0	0	17
	Crew	0	5	0	1	0	0	6	
2011	Passengers and others	0	0	0	0	0	0	0	6
	Crew	0	0	0	0	0	0	0	
2012	Passengers and others	0	1	0	0	0	0	1	1
	Crew	0	0	0	0	0	1	1	
2013	Passengers and others	0	0	0	0	0	1	1	2
	Crew	0	1	0	0	0	0	1	
2014	Passengers and others	0	1	0	0	0	0	1	2

									(Persons)
	Category		Aircraft		Rotor	⁻ craft			
Year of occurrence		Large aeroplane	Small aeroplane	Ultralight plane	Helicopter	Gyroplane	Glider	То	tal
	Crew	0	1	1	2	0	1	5	
2015	Passengers and others	0	2	1	2	0	0	5	10
	Crew	0	1	0	0	0	3	4	_
2016	Passengers and others	0	3	0	0	0	1	4	8
	Crew	0	2	0	2	1	1	6	
2017	Passengers and others	0	4	0	12	0	0	16	22
	Crew	0	0	2	1	0	0	3	
2018	Passengers and others	0	0	0	8	0	0	8	11
	Crew	0	0	1	0	0	0	1	
2019	Passengers and others	0	0	0	0	0	0	0	1
	Crew	0	0	1	1	0	0	2	_
2020	Passengers and others	0	0	0	0	0	0	0	2
	Crew	2	13	9	28	1	7	60	
	Passengers and others	0	11	1	22	0	2	36	96
	Total	2	24	10	50	1	9		

(Note) 1. The figures include the cases handled by the Aircraft and Railway Accidents Investigation Commission in 2008

2. Death tolls represent data for the respective years of occurrence relisted from the annual reports published for those years.

3. Large aeroplanes are aircraft with a maximum take-off weight of more than 5,700kg.

4. Small aeroplanes are aircraft with a maximum take-off weight of 5,700kg or less, excluding Ultralight planes.

5. Ultralight planes include self-made, ultralight plane-shaped aircraft.

6. Gyroplanes include self-made, gyroplane-shaped aircraft.

6 Number of occurrences by aircraft category (aircraft serious incidents)

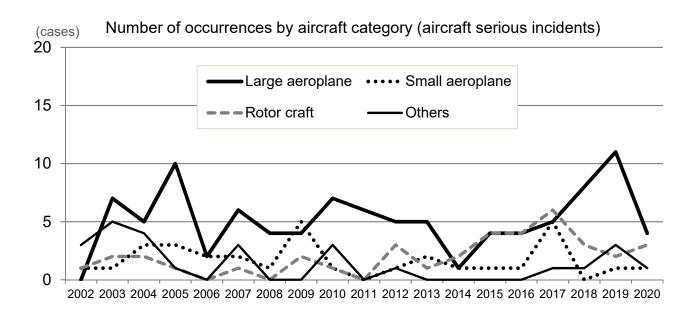
		-					-	(Cases
Category		Aircraft		Rotor	craft			
Year of occurrence	Large aeroplane	Small aeroplane	Ultralight plane	Helicopter	Gyroplane	Glider	Airship	Total
2001	3	0	0	0	0	0	0	3
2002	0	1	2	1	0	1	0	5
2003	7	1	4	2	0	1	0	15
2004	5	3	4	2	0	0	0	14
2005	10	3	1	1	0	0	0	15
2006	2	2	0	0	0	0	0	4
2007	6	2	2	1	0	1	0	12
2008	4	1	0	0	0	0	0	5
2009	4	5	0	2	0	0	0	11
2010	7	1	3	1	0	0	0	12
2011	6	0	0	0	0	0	0	6
2012	4	2	0	3	0	1	0	10
2013	4	2	0	2	0	0	0	8
2014	1	1	0	2	0	0	0	4
2015	4	1	0	4	0	0	0	9
2016	4	1	0	4	0	0	0	9
2017	5	5	0	6	0	1	0	17
2018	8	0	0	3	0	1	0	12
2019	11	1	0	2	0	3	0	17
2020	4	1	1	3	0	0	0	9
Total	99	33	17	39	0	9	0	197

(Note) 1. The figures include the cases handled by the Aircraft and Railway Accidents Investigation Commission. The number of cases for 2001 represents those that occurred from October onward.

2. Large aeroplanes are aircraft with a maximum take-off weight of more than 5,700kg.

3. Small aeroplanes are aircraft with a maximum take-off weight of 5,700kg or less, excluding Ultralight planes.

4. Ultralight planes include self-made, ultralight plane-shaped aircraft.



7 Number of occurrences by type (railway accidents)

(Cases)

	Pailway								Tramway						
			ŀ	Railway	/						ramwa	ly			
Type Year of occurrence	Train collision	Train derailment	Train fire	Level crossing accident	Accident against road traffic	Other accidents with casualties	Heavy property loss without casualties	Vehicle collision	Vehicle derailment	Vehicle fire	Level crossing accident	Accident against road traffic	Other accidents with casualties	Heavy property loss without casualties	Total
2001	0	4	1	0	0	0	0	0	0	0	0	0	0	0	5
2002	1	14	1	2	0	1	1	0	0	0	0	0	0	0	20
2003	1	20	2	0	0	0	0	0	0	0	0	0	0	0	23
2004	0	18	0	1	0	0	0	0	1	0	0	0	0	0	20
2005	2	20	0	0	0	1	0	0	1	0	0	0	0	0	24
2006	1	13	0	1	0	0	0	1	0	0	0	0	0	0	16
2007	0	12	2	3	0	0	0	0	2	0	0	0	0	0	19
2008	0	7	2	2	0	1	1	0	0	0	0	0	0	0	13
2009	0	5	1	2	0	3	0	0	0	0	0	0	0	0	11
2010	0	6	0	0	0	1	0	0	0	0	0	2	0	0	9
2011	0	12	0	1	0	1	0	0	0	0	0	0	0	0	14
2012	0	13	2	0	0	2	0	0	2	0	0	1	0	0	20
2013	0	11	1	1	0	1	0	0	1	0	0	0	0	0	15
2014	1	9	0	4	0	0	0	0	0	0	0	0	0	0	14
2015	1	5	1	4	0	1	0	0	1	0	0	0	0	0	13
2016	0	7	0	15	0	0	0	0	1	0	0	0	0	0	23
2017	0	9	0	7	0	2	1	0	0	0	0	0	0	0	19
2018	0	2	0	9	0	0	0	0	0	0	0	0	0	0	11
2019	0	9	0	7	0	1	0	0	0	0	0	0	0	0	17
2020	0	7	0	6	0	0	0	0	0	0	0		0	0	13
Total	7	203	13	65	0	15	3	1	9	0	0	3	0	0	319

(Note) 1. The figures include the cases handled by the Aircraft and Railway Accidents Investigation Commission.

2. The number of cases for 2001 represents those that occurred from October onward.

(Persons)

Classification	crew members	Passengers	Others	Total
Year of occurrence				
2008	0	0	2	2
2009	0	0	3	3
2010	0	0	2	2
2011	0	0	1	1
2012	0	0	1	1
2013	0	0	1	1
2014	0	0	6	6
2015	0	2	4	6
2016	0	0	15	15
2017	0	0	10	10
2018	0	0	9	9
2019	0	0	8	8
2020	0	0	1	1
Total	0	2	63	65

8 Number of fatalities in accidents (railway accidents)

Death Classification

(Note) 1. The figures include the cases handled by the Aircraft and Railway Accident Investigation Commission in 2008

2. Dealt tolls represent data for the respective years of occurrence relisted from the annual reports published for those years.

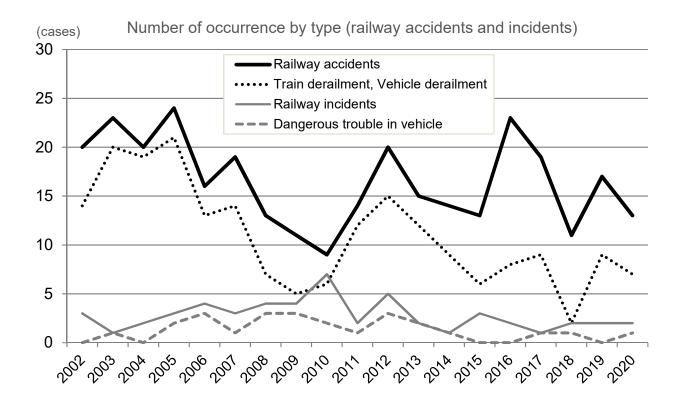
3. As investigations began to cover fatal accidents at third- and fourth-class crossings without crossing gates in April 2014, the number of deaths occurring in those locations were added.

9 Number of occurrences by type (railway serious incidents)

																	(1363)
$\left \right\rangle$		Railway									Tramway							
Type Year of occurrence	Incorrect management of safety block	Incorrect indication of signal	Violating red signal	Main track overrun	Violating closure section for construction	Vehicle derailment	Dangerous damage in facilities	Dangerous trouble in vehicle	Heavy leakage of dangerous object	Others	Incorrect management of safety block	Violating red signal	Main track overrun	Dangerous damage in facilities	Dangerous trouble in vehicle	Heavy leakage of dangerous object	Others	Total
2001	0	1	0	0	0	0	0	0	0	0	0	0	0	0	0	0	0	1
2002	0	3	0	0	0	0	0	0	0	0	0	0	0	0	0	0	0	3
2003	0	0	0	0	0	0	0	1	0	0	0	0	0	0	0	0	0	1
2004	0	0	0	0	2	0	0	0	0	0	0	0	0	0	0	0	0	2
2005	0	1	0	0	0	0	0	2	0	0	0	0	0	0	0	0	0	3
2006	0	0	0	0	0	0	0	3	0	1	0	0	0	0	0	0	0	4
2007	0	1	0	0	1	0	0	1	0	0	0	0	0	0	0	0	0	3
2008	0	0	0	0	1	0	0	3	0	0	0	0	0	0	0	0	0	4
2009	0	1	0	0	0	0	0	3	0	0	0	0	0	0	0	0	0	4
2010	1	0	0	0	1	1	0	2	0	0	1	1	0	0	0	0	0	7
2011	0	0	0	0	0	0	1	1	0	0	0	0	0	0	0	0	0	2
2012	0	0	0	0	1	1	0	3	0	0	0	0	0	0	0	0	0	5
2013	0	0	0	0	0	0	0	2	0	0	0	0	0	0	0	0	0	2
2014	0	0	0	0	0	0	0	1	0	0	0	0	0	0	0	0	0	1
2015	0	0	0	0	0	0	1	0	0	2	0	0	0	0	0	0	0	3
2016	0	0	0	0	1	0	0	0	0	0	1	0	0	0	0	0	0	2
2017	0	0	0	0	0	0	0	1	0	0	0	0	0	0	0	0	0	1
2018	0	0	0	0	0	0	1	1	0	0	0	0	0	0	0	0	0	2
2019	0	0	0	0	0	0	0	1	0	0	1	0	0	0	0	0	0	2
2020	0	0	0	1	0	0	0	1	0	0	0	0	0	0	0	0	0	2
Total	1	7	0	1	7	2	3	26	0	3	3	1	0	0	0	0	0	54

(Note) 1. The figures include the cases handled by the Aircraft and Railway Accidents Investigation Commission.

2. The number of cases for 2001 represents those that occurred from October onward.



10 Number of occurrences by area (marine accidents and incidents)

					(Cases
Area	I	n Japanese water	Outside		
Year	In ports specified by the Cabinet Order	Within 12 nautical miles	In lakes or rivers	Japanese waters	Total
2007	0	3	0	0	3
2008	227	576	15	55	873
2009	341	1,065	34	82	1,522
2010	308	906	38	82	1,334
2011	239	780	28	79	1,126
2012	227	804	31	53	1,115
2013	215	763	35	69	1,082
2014	193	762	31	44	1,030
2015	154	673	44	39	910
2016	147	636	43	23	849
2017	154	671	35	47	907
2018	194	731	38	47	1,010
2019	217	757	52	35	1,061
2020	186	629	37	16	868
Total	2,802	9,756	461	671	13,690

(Note) The above table shows the number of accidents and incidents into which the JTSB launched an investigation as of the end of February 2021 (including those carried over from the former Marine Accident Inquiry Agency).

													(Cases)				
—					Marin	ie acc	ident					M	arine i	incide	nt		
Type Year	Collision	Contact	Grounding	Sinking	Flooding	Capsizing	Fire	Explosion	Facility damage	Fatality/Injury	Others	Loss of control	Stranded	Safety obstruction	Navigation obstruction	Total	
2007	0	1	2	0	0	0	0	0	0	0	0	0	0	0	0	3	
2008	181	101	255	12	4	28	15	3	30	61	0	54	34	8	87	873	
2009	325	174	431	16	19	58	42	3	38	217	2	105	33	0	59	1,522	
2010	356	180	369	15	18	50	35	2	26	146	0	83	16	0	38	1,334	
2011	282	145	265	12	18	56	32	1	23	142	1	103	10	1	35	1,126	
2012	246	133	264	5	21	55	44	2	33	155	0	113	5	4	35	1,115	
2013	264	145	210	10	25	49	33	2	38	163	2	106	7	3	25	1,082	
2014	265	116	213	7	11	61	35	1	37	150	3	92	15	0	24	1,030	
2015	244	102	202	5	12	56	38	3	20	122	1	85	4	4	12	910	
2016	217	94	163	5	19	46	26	3	21	144	0	85	6	6	14	849	
2017	200	96	181	14	22	55	27	3	23	144	0	115	4	3	20	907	
2018	253	90	182	22	26	57	25	2	29	182	0	119	10	0	13	1,010	
2019	215	101	200	11	25	65	31	1	42	146	0	181	22	0	21	1,061	
2020	192	94	159	12	14	52	29	2	14	135	0	142	12	1	10	868	
Total	3,240	1,572	3,096	146	234	688	412	28	374	1,907	9	1,383	178	30	393	13,690	

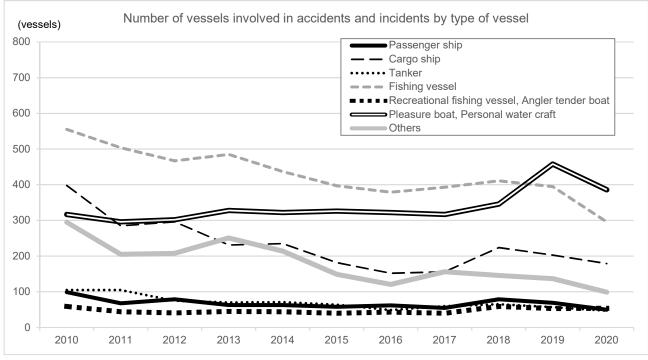
11 Number of occurrences by type (marine accidents and incidents)

(Note) 1. The above table shows the number of accidents and incidents into which the JTSB launched an investigation as of the end of February 2021 (including those carried over from the former Marine Accident Inquiry Agency).

2. The figures in the column "Fatality/Injury" are the number of cases involving death, death and injury, missing persons, or injury which is not a result from other types of accident.

12 Number of vessels involved in accidents and incidents by type of vessel (marine accidents and incidents)

N				r										(Cases)
Type of Vessel Year	Passenger ship	Cargo ship	Tanker	Fishing vessel	Tug boat, push boat	Recreational fishing vessel	Angler tender boat	Work vessel	Barge, Lighter	Public-service ship	Pleasure boat	Personal water craft	Others	Total
2007	2	1	0	0	0	0	0	0	0	0	0	0	0	3
2008	55	318	55	307	98	28	6	27	60	11	125	31	7	1,128
2009	103	480	83	605	163	39	5	35	104	40	249	65	23	1,994
2010	99	398	105	555	123	53	6	48	82	24	251	66	18	1,828
2011	68	285	105	504	89	38	6	29	50	16	250	46	21	1,507
2012	79	296	75	467	91	33	8	36	59	14	247	55	8	1,468
2013	63	231	70	485	100	41	4	37	72	24	264	64	18	1,473
2014	63	235	71	437	89	39	5	36	58	17	253	69	14	1,386
2015	58	182	64	397	53	33	7	27	45	14	278	48	10	1,216
2016	62	152	49	379	45	36	7	27	33	11	254	68	5	1,128
2017	55	156	60	393	62	37	3	29	45	12	275	42	8	1,177
2018	79	224	65	411	55	51	8	22	37	14	286	60	18	1,330
2019	69	203	57	395	50	47	6	29	33	10	412	46	15	1,372
2020	50	179	47	296	33	52	2	12	22	9	329	57	23	1,111
Total	905	3,340	906	5,631	1,051	527	73	394	700	216	3,473	717	188	18,121



(Note) The above table shows the number of vessels involved in accidents and incidents into which the JTSB launched an investigation as of the end of February 2021 (including those carried over from the former Marine Accident Inquiry Agency).

13 Number of vessels involved in accidents and incidents by gross tonnage (marine accidents and incidents)

												(Vessels
Gross tonnage Year	less than 20 tons	20 to less than 100 tons	100 to less than 200 tons	200 to less than 500 tons	500 to less than 1,600 tons	1,600 to less than 3,000 tons	3,000 to less than 5,000 tons	5,000 to less than 10,000 tons	10,000 to less than 30,000 tons	More than 30,000 tons	Unknown	Total
2007	1	0	0	1	0	0	0	0	0	0	1	3
2008	485	52	138	216	77	24	16	17	10	15	78	1,128
2009	903	89	230	288	116	42	34	49	30	14	199	1,994
2010	900	86	175	260	128	36	37	39	25	24	118	1,828
2011	823	59	142	194	101	39	18	32	21	17	61	1,507
2012	790	53	133	199	78	33	25	38	25	20	74	1,468
2013	881	44	113	142	93	47	27	36	19	17	54	1,473
2014	839	46	86	145	87	38	26	29	17	17	56	1,386
2015	762	43	66	112	65	32	18	27	22	19	50	1,216
2016	745	31	64	104	61	23	17	21	18	10	34	1,128
2017	757	39	80	116	69	24	14	22	17	6	33	1,177
2018	840	35	83	127	83	48	31	18	17	12	36	1,330
2019	928	31	46	130	68	28	20	34	11	14	62	1,372
2020	714	19	45	117	49	21	9	28	13	15	81	1,111
Total	10,368	627	1,401	2,151	1,075	435	292	390	245	200	937	18,121

(Note) The above table shows the number of vessels involved in accidents and incidents into which the JTSB launched an investigation as of the end of February 2021 (including those carried over from the former Marine Accident Inquiry Agency).

14 Number of vessels involved in accidents and incidents in 2020 by type of accident/incident and type of vessel (marine accidents and incidents)

															()	/essels)
Type of accident/					Marir	ne acc	ident					М	arine	incide	nt	
Type of vessel	Collision	Contact	Grounding	Sinking	Flooding	Capsizing	Fire	Explosion	Facility damage	Fatality/ Injury	Others	Loss of control	Stranded	Safety obstruction	Navigation obstruction	Total
Passenger ship	6	17	6	0	2	1	4	0	0	4	0	2	2	0	6	50
Cargo ship	87	29	19	0	1	1	4	0	4	13	0	15	3	1	2	179
Tanker	20	10	11	1	0	0	0	0	0	2	0	2	1	0	0	47
Fishing vessel	99	14	47	3	3	21	16	2	0	63	0	27	0	0	1	296
Tug boat, push boat	14	5	4	3	0	0	0	0	3	2	0	1	0	0	1	33
Recreational fishing vessel	30	4	5	0	1	2	3	0	1	2	0	4	0	0	0	52
Angler tender boat	0	0	0	0	0	0	0	0	0	2	0	0	0	0	0	2
Work vessel	2	4	2	1	0	1	0	0	0	2	0	0	0	0	0	12
Barge, Lighter	10	2	3	1	0	0	0	0	3	2	0	1	0	0	0	22
Public- service ship	4	0	4	0	0	0	0	0	0	0	0	1	0	0	0	9
Pleasure boat	100	15	52	5	6	28	1	0	7	25	0	84	6	0	0	329
Personal water craft	20	1	4	0	1	0	0	0	0	26	0	5	0	0	0	57
Others	8	1	8	1	0	0	1	0	0	3	0	1	0	0	0	23
Total	400	102	165	15	14	54	29	2	18	146	0	143	12	1	10	1,111

(Note) 1. The above table shows the number of vessels involved in accidents and incidents into which the JTSB launched an investigation as of the end of February 2021.

2. The figures in the column "Fatality/Injury" are the number of cases involving death, death and injury, missing persons, or injury which is not a result from other types of accident.

15 Number of fatalities in accidents (marine accidents)

						1				(Persons)
Year of occurrent	Type of Vessel ce	Passenger ship	Cargo ship	Tanker	Cargo ship	Recreational fishing vessel• Angler tender boat	Pleasure boat・ Personal water craft	Others	To	otal
	Crew	0	2	1	51	1	5	1	61	
2008	Passengers	0	0	0	0	2	0	0	2	71
	Others	0	0	0	0	1	6	1	8	
	Crew	3	1	2	109	0	26	4	145	
2009	Passengers	0	0	0	0	3	0	0	3	191
	Others	1	5	0	6	0	27	4	43	
	Crew	1	10	1	74	0	11	2	99	
2010	Passengers	0	0	0	0	1	0	0	1	129
	Others	0	3	0	1	1	22	2	29	
	Crew	3	4	8	83	3	18	7	126	
2011	Passengers	4	0	0	0	2	0	0	6	146
	Others	0	2	0	0	0	12	0	14	
	Crew	2	6	4	79	1	22	3	117	
2012	Passengers	1	0	0	0	2	0	0	3	133
	Others	1	1	0	1	0	8	2	13	
	Crew	0	17	2	69	0	19	7	114	
2013	Passengers	0	0	0	0	1	0	0	1	134
	Others	0	2	0	0	0	16	1	19	
	Crew	0	11	3	89	0	17	3	123	
2014	Passengers	0	0	0	0	2	0	0	2	138
	Others	0	1	1	1	0	10	0	13	
	Crew	3	5	0	44	0	12	5	69	
2015	Passengers	2	0	0	0	2	0	0	4	87
	Others	0	0	0	0	0	13	1	14	
	Crew	1	4	5	45	1	10	4	70	
2016	Passengers	0	0	0	0	2	0	0	2	93
	Others	0	2	0	2	0	15	2	21	
	Crew	2	4	0	46	0	7	20	79	
2017	Passengers	0	0	0	0	0	0	0	0	93
	Others	0	0	0	0	0	12	2	14	

										(Persons)	
Type of Vessel Year of occurrence		Passenger ship	Cargo ship	Tanker	Cargo ship	Recreational fishing vessel- Angler tender boat	Pleasure boat• Personal water craft	Others	T	otal	
	Crew	0	2	1	48	0	10	2	63		
2018	Passengers	0	0	0	0	1	0	0	1	88	
	Others	1	0	0	1	0	18	4	24		
	Crew	0	16	0	57	1	11	1	86		
2019	Passengers	0	0	0	0	1	0	0	1	102	
	Others	0	3	0	1	0	10	1	15		
	Crew	1	2	1	46	1	12	2	65		
2020	Passengers	0	0	0	0	2	0	0	2	83	
	Others	0	2	0	0	0	10	4	16		
	Crew	16	84	28	840	8	180	61	1,217		
Tatal	Passengers	7	0	0	0	21	0	0	28	1 400	
Total	Others	3	21	1	13	2	179	24	243	1,488	
	Total	26	105	29	853	31	359	85			

(Note) The above table shows the number of vessels involved in accidents and incidents into which the JTSB launched an investigation as of the end of February 2021 (including those carried over from the former Marine Accident Inquiry Agency).

Type and mode	Red	commend	lation		Opinio	n		afety endation
Year	Aircraft	Railway	Vessel	Aircraft	Railway	Vessel	Aircraft	Vessel
2008	—	—	—	2	—	—	-	—
2009	—	-	-	1	1	1	3	-
2010	—	-	_	_	-	1	1	-
2011	—	1	2	1	_	5	—	9
2012	1	1	6	1	—	4	1	2
2013	4	3	4	_	_	2	3	—
2014	4	I	_	_	—	1	2	6
2015	2	-	_	_	1	_	—	—
2016	1	1	—	_	—	—	1	3
2017	1	1	1	_	—	—	—	2
2018	1	I	1	1	2	2	—	1
2019	1	_	1	_	1	1	—	5
2020	3	_	2	—	—	—	—	1
Total	18	5	17	6	5	17	11	29

16 Numbers of issued recommendations, opinions and safety recommendations

(Note) These were issued after the establishment of the JTSB in August 2008.