資料7 インド水インフラセミナー配付資料

# Third meeting of the **PPP Council for Overseas Water Infrastructure**16<sup>th</sup> February 2012 at Tokyo, Japan

### Under the auspices of: Japan's

Ministry of Land ,Infrastructure,Transport and Tourism (MLIT)

Ministry of Health,Labour and Welfare (MHLW)

Ministry of Economy,Trade and Industry (METI)

-

## Country Session - INDIA

This Presentation is covering

- The state of Urbanisation; the state of services of water supply & sewerage
- Development Plans for Water Infrastructure and
- Prospects of Public Private Partnership (PPP) in Water Infrastructure

### **Urbanisation in India & Sector Roles**

### Demography as per 2011 Census

Total Population 1210.2 Million

Urban Population 377.1 Million (31.16%)

Rural Population 833.1 Million (68.84%)

More Urban growth during 2001-2011 than Rural

Urban Growth Rate about 3 times that of Rural

### **Sector Roles:**

- Water Supply and Sanitation is a State(Prefecture) Subject; decentralized to the 3rd tier of Government to Urban Local Bodies (ULBs) which are responsible for developing projects and the O&M of water—sanitation services
- Govt. of India formulates policy guidelines, provides financial and technical assistance and facilitates external assistance

3

## Sector Condition of Water Supply w.r.t service benchmarks

Benchmark Indicator	Benchmark	Results Average
Water supply coverage	100%	63.6%
Per capita supply	135 LPCD	132
Non revenue water	15%	39%
Consumption metering	100%	46%
Continuity of supply	24 x 7	4 Hrs
Quality of water supply	100%	94%
Cost recovery	100%	73%
,		

Source: MoUD Benchmarking Pilot Study 2010 for select cities

## Sector Condition of Sewerage w.r.t service benchmarks

Benchmark Indicator	Benchmark	Results Average
Toilet Coverage	100%	87
Sewerage network coverage	100%	62
Waste water collection efficiency	100%	59
Wastewater treatment adequacy	100%	85
Quality of wastewater treatment	100%	
Extent of reuse & recycling of treated WW	20%	
Source: MoUD Benchmarking Pilot Study 2010		

.

## **SECTOR PROBLEMS**

- Deficiency in service delivery
- Poor financial management and accounting system in ULBs
- Inadequate or NIL tariff levels
- High capital and O&M costs
- Over staffing
- High level of Non-revenue water (NRW)
- Wastage & Degradation of Resources
- Absence of Asset management

## **Opportunities in Urban WatSan**

- Citizens' Willingness to pay for better services; the PPP & Bankability of projects
- Methodologies of metering- water audit & energy audit;
- Models of proper Tariff for demand control
- Water efficient sanitary fittings
- Technology for treatment & reuse of waste water
- Rain Water Harvesting and artificial recharge of ground water

-

## Policies of the Ministry of Urban Development

- Delegation of urban service functions to 3<sup>rd</sup>
   Tier of Government(Cities)
- Universal access to basic services
- Reliability of services
- Sustainability of services
- Community participation by law
- Public disclosure by law
- Benchmarking of Service Delivery

## **Development Strategies**

### **Water Supply Sector**

- Demand side management
- Reduction in NRW, water economics application and auditing
- energy efficient methods
- water saving technologies & appliances

<u>Sewerage sector</u>: Innovative technologies for sewage treatment, recycling and reuse

**Environment:** Groundwater Management through recharge and rainwater harvesting

<u>Governance Sector</u>: Information technology for managing Water-Sanitation Utilities

All future development linked to Service Level Benchmarks

## **Development Plans**

- Recent History: The JNNURM Mission during 2005-2011 invested about US \$ 16 billion for urban wat-san sector
- Planned Investment for the next 20 years (2012-2031) is US \$ 161 billion
- Investment Sources- Governments, External Agencies, PPP and Commercial Loans

## **Constraints for Sector Development**

- Financial
- Technological
- Managerial Expertise

MoUD aims to adopt PPP in a big way to bring in private sector efficiencies but previous experience is mixed or poor

11

## **Experience of PPP in WatSan**

India has 53 cities having population >1 million and about 500 cities with >0.1 million. All have piped water supply systems but PPP is negligible

- There are only 14 PPPs in Water-Sanitation sector since 2004
- 3 PPPs are operational(1 Industrial City; 1 bulk supply of desalinated water & 1 with high costs)
- 11 PPPs under implementation but facing difficulties

## Requirements from PPP Council

- City-to-City Partnership through Twinning and sharing of best practices including PPP
- Collaborations with Indian Infrastructure Development Companies
- Sharing of Managerial, Technological and Financial Know-how
- Training Courses in PPP Model for City Managers and Engineers

13

# Thank You for your kind attention



Yoji Matsui (JWWA: Japan Water Works Association)

(社)日本水道協会 / Japan Water Works Association

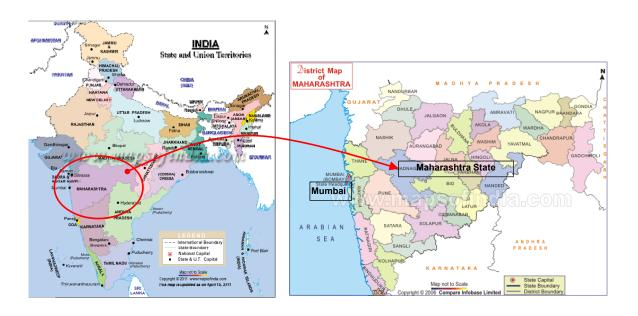


### **Profile of JWWA (Japan Water Works Association)**



#### Map of India and Maharashtra State

## Japan Water Works Association (JWWA) visited Indian Water Works Association (IWWA)



(社)日本水道協会 / Japan Water Works Association

### **JWWA & IWWA**

### JWWA develop a relation with IWWA

- 2005 2009: Contact IWWA at IWA meetings and other conferences
- January 2010: Attending 42th Annual Convention in Jodhpur, Rajasthan
- 28 February 5 March 2011:
   Attending Utility Leaders Forum in Mumbai
   Visit & Survey in Vasai-Virar & Badlapur, Maharashtra
- 7 13 January 2012: Attending 44<sup>th</sup> Annual Convention in Raipur, Chhattisgarh Holding Seminar, Visit & Survey

[Seminar]India-Japan Water Works Seminar in Raipur[Meeting]MJP (Maharashtra Jeevan Pradhikaran), etc[Survey]Badlapur & Ambarnath Water Works, Maharashtra



### India-Japan Water Works Seminar in Raipur, Chhattisgarh

### Theme: Challenges in Urban Water Supply



Venue: Shri Agrasen Dam Date: January 9, 2012

Organized by: Ministry of Health, Labour and Welfare, Japan

Coordinated by: Japan Water Works Association

(社)日本水道協会 / Japan Water Works Association

**JWWA & IWWA** 

जापान से एमओयू करते आईडब्ल्यूडब्ल्यूए के सवस्य।

इंडियन वाटर वर्क्स एसोसिएशन के 44वें अधिवेशन

के अंतिम दिन जापान सरकार की ओर से भेजे गए एक

सिटी रिपोर्टर, रावपुर

### IWWA-Raipur 44th Annual Convention 2012

### Big Challenges in Water Supply



है। डेलीगेशन ने अपने प्रजेंटेशन में <del>प्रधान</del> कि किर तरह से स्लम एरिया, अपर क्लास एरिया में चौबीसों घं पानी की सप्लाई की जा सकती है। इंडियन वाटर वक एसोसिएशन के अध्यक्ष आरएन गुप्ता ने कहा कि लोगें को सरकारी कार्यक्रमों में सहयोगी होना पड़ेगा। श्री गुप्त ने बताया कि इस मौके पर एसोसिएशन ने व साथ नॉलेज, तकनीक और आइंडिया शेयरिंग को लेक एक समझौता भी किया।

At the IWWA 44th meeting on the last day the delegation from the Government of Japan gave a presentation. Main topic at this conference was on the challenges in the water supply. In this the delegation spoke on new technology and shared all the problems and challenges which they faced were explanined. On the last day the Vidhan Sabha chairman Dharam Lal Kawshik was present. Tokyo is considered as having the world's best water supply technology and management. The delegation showed in their presentation how the water supply can be given 24hours a day in Sum and Urban areas.

IWWA president Mr. R.N. Gupta said people should participate in the government organisations . Japanese delegation shared their technology, ideas and knowledge regarding the water supply and MOU was signed by Mr. Gupta

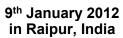
January 7th to 9th 2012



## Minutes of Understanding Between IWWA and JWWA

To Establish Co-operation among Japan Water Works Association (JWWA) and Indian Water Works Association (IWWA) in 24 x 7 Water Supply Model Projects









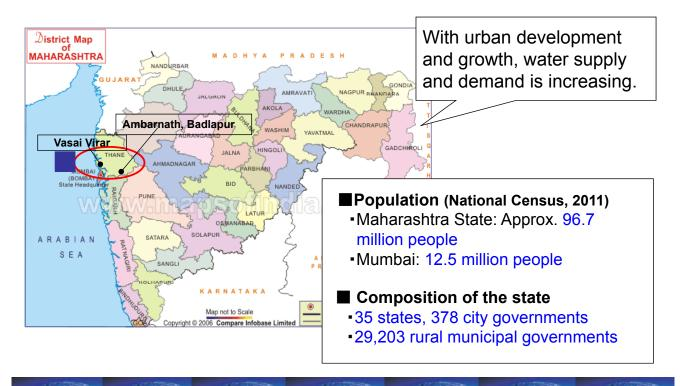




(社)日本水道協会 / Japan Water Works Association



#### Maharashtra State, India



### E N D

## Thank you for listening

Yoji Matsui Japan Water Works Association

matsui@jwwa.or.jp

(社)日本水道協会 / Japan Water Works Association